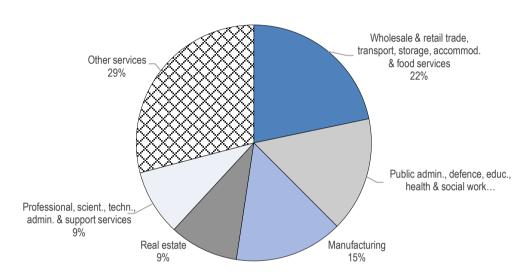
Annex C. Additional figures and tables for Chapter 2

Figure A C.1. Croatia's GDP by sector of activity, 2017

In %.

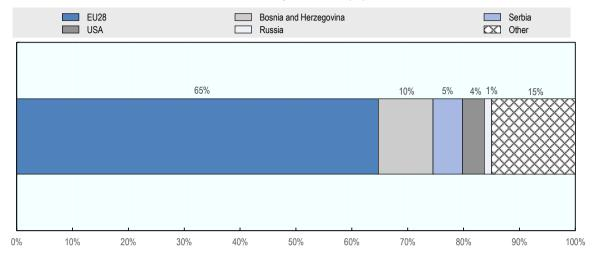


Note: The data for 2017 reported here is quarterly gross value added at constant prices of previous year (2010 reference year) that is preliminary.

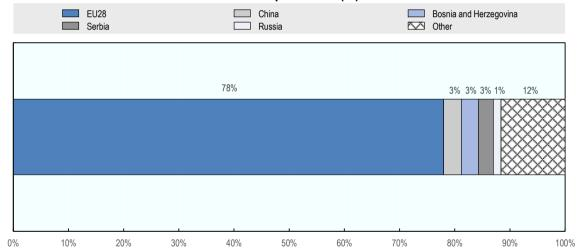
Source: Croatian Bureau of Statistics (DZS)

Figure A C.2. Merchandise trade in Croatia by destination and origin, 2017

Panel. A. Export share (%)



Panel. B. Import share (%)



Source: World Integrated Trade Statistics (WITS) database

Table A C.1. Net acquisition of financial assets in Croatia, 1993-Q1 2018

In EUR mln

Activity	TOTAL
Wholesale trade, except of motor vehicles and motorcycles	1 536.0
Financial service activities, except insurance and pension funding	1 531.0
Activities of head offices; management consultancy activities	1 425.6
Manufacture of basic pharmaceutical products and pharmaceutical preparations	699.2
Manufacture of food products	616.7
Water transport	165.9
Manufacture of other non-metallic mineral products	122.5
Accommodation	114.6
Real estate activities	68.6
Manufacture of beverages	63.2
Insurance, reinsurance and pension funding, except compulsory social security	61.6
Sports activities and amusement and recreation activities	57.9
Manufacture of motor vehicles, trailers and semi-trailers	51.3
Telecommunications	51.2
Construction of buildings	49.3
Manufacture of wearing apparel	49.2
Waste collection, treatment and disposal activities; materials recovery	46.1
Manufacture of tobacco products	42.4
Crop and animal production, hunting and related service activities	36.1
Architectural and engineering activities; technical testing and analysis	29.2
Scientific research and development	28.8
Postal and courier activities	28.4
Manufacture of computer, electronic and optical products	27.4
Manufacture of electrical equipment	24.9
Information service activities	24.3
Manufacture of paper and paper products	20.5
Wholesale and retail trade and repair of motor vehicles and motorcycles	20.2
Manufacture of wood and of products of wood and cork, except furniture; manuf. of articles of straw and plaiting	16.3
Manufacture of fabricated metal products, except machinery and equipment	14.2
Rental and leasing activities	13.2
Fishing and aquaculture	8.9
Manufacture of basic metals	8.8
Activities auxiliary to financial services and insurance activities	7.2
Computer programming, consultancy and related activities	5.1
Specialised construction activities	4.4
Manufacture of other transport equipment	2.6
Manufacture of furniture	0.3
Real estate investments	-5.3
Warehousing and support activities for transportation	-7.3
Civil engineering	-34.6
Travel agency, tour operator and other reservation service and related activities	-35.1
Retail trade, except of motor vehicles and motorcycles	-113.1

Activity	TOTAL
Manufacture of coke and refined petroleum products	-144.3
Manufacture of chemicals and chemical products	-150.9
Mining support service activities	-434.4
Other activities	158.2
Unknown activities	14.5
Total population adjustment	16.9
TOTAL	6 337.9
o/w: Round tripping*	2 359.4

Note: Includes preliminary data for Q1 2018. Data by activity is reported using NACE Rev. 2. *The roundtripping refers to the channelling abroad by direct investors of local funds and the subsequent return of these funds to the local economy in the form of direct investment. Therefore, these transactions increase net acquisition of financial assets and net incurrence of liabilities by the same amount.

Source: Central Bank of Croatia

Table A C.2. Net incurrence of financial liabilities in Croatia, 1993-Q1 2018

In mln EUR

Activity	TOTAL
Financial service activities, except insurance and pension funding	9 883.3
Wholesale trade, except of motor vehicles and motorcycles	2 799.3
Real estate activities	2 159.0
Telecommunications	2 005.9
Retail trade, except of motor vehicles and motorcycles	1 932.9
Real estate investments	1 627.9
Manufacture of coke and refined petroleum products	1 411.0
Construction of buildings	1 204.4
Manufacture of basic pharmaceutical products and pharmaceutical preparations	1 112.5
Accommodation	1 001.3
Manufacture of other non-metallic mineral products	789.6
Manufacture of tobacco products	551.5
Manufacture of food products	502.3
Insurance, reinsurance and pension funding, except compulsory social security	467.1
Activities of head offices; management consultancy activities	425.3
Activities auxiliary to financial services and insurance activities	327.9
Sports activities and amusement and recreation activities	319.9
Warehousing and support activities for transportation	283.0
Electricity, gas, steam and air conditioning supply	259.6
Manufacture of chemicals and chemical products	252.2
Manufacture of fabricated metal products, except machinery and equipment	228.9
Water collection, treatment and supply	221.0
Manufacture of wearing apparel	211.3
Crop and animal production, hunting and related service activities	178.7
Publishing activities	170.9
Manufacture of machinery and equipment n.e.c.	169.8
Manufacture of rubber and plastic products	139.4
Manufacture of paper and paper products	136.0
Manufacture of electrical equipment	126.9
Manufacture of motor vehicles, trailers and semi-trailers	126.1

Activity	TOTAL
Wholesale and retail trade and repair of motor vehicles and motorcycles	124.1
Architectural and engineering activities; technical testing and analysis	111.9
Rental and leasing activities	110.5
Repair and installation of machinery and equipment	105.1
Computer programming, consultancy and related activities	102.9
Information service activities	92.9
Forestry and logging	88.2
Advertising and market research	87.5
Motion picture, video and television programme production, sound recording and music publishing activities	83.3
Land transport and transport via pipelines	78.0
Manufacture of wood and of products of wood and cork, except furniture; manuf. of articles of straw and plaiting	70.4
Water transport	61.9
Programming and broadcasting activities	59.1
Manufacture of basic metals	43.3
Scientific research and development	42.0
Extraction of crude petroleum and natural gas	38.4
Manufacture of leather and related products	32.0
Other manufacturing	31.0
Waste collection, treatment and disposal activities; materials recovery	30.5
Manufacture of computer, electronic and optical products	28.4
Civil engineering	24.3
Manufacture of beverages	24.0
Food and beverage service activities	20.0
Fishing and aquaculture	8.6
Services to buildings and landscape activities	3.9
Manufacture of furniture	-21.5
Manufacture of other transport equipment	-33.5
Other activities	300.1
Unknown activities	3.7
Total population adjustment	272.2
TOTAL	33 047.8
o/w: Round tripping	2 359.4

Note: Includes preliminary data for Q1 2018. Data by activity is reported using NACE Rev. 2. *The roundtripping refers to the channelling abroad by direct investors of local funds and the subsequent return of these funds to the local economy in the form of direct investment. Therefore, these transactions increase net acquisition of financial assets and net incurrence of liabilities by the same amount.

Source: Central Bank of Croatia



From:

OECD Investment Policy Reviews: Croatia 2019

Access the complete publication at:

https://doi.org/10.1787/2bf079ba-en

Please cite this chapter as:

OECD (2019), "Additional figures and tables for Chapter 2", in *OECD Investment Policy Reviews: Croatia* 2019, OECD Publishing, Paris.

DOI: https://doi.org/10.1787/cd3828dc-en

This work is published under the responsibility of the Secretary-General of the OECD. The opinions expressed and arguments employed herein do not necessarily reflect the official views of OECD member countries.

This document and any map included herein are without prejudice to the status of or sovereignty over any territory, to the delimitation of international frontiers and boundaries and to the name of any territory, city or area.

You can copy, download or print OECD content for your own use, and you can include excerpts from OECD publications, databases and multimedia products in your own documents, presentations, blogs, websites and teaching materials, provided that suitable acknowledgment of OECD as source and copyright owner is given. All requests for public or commercial use and translation rights should be submitted to rights@oecd.org. Requests for permission to photocopy portions of this material for public or commercial use shall be addressed directly to the Copyright Clearance Center (CCC) at info@copyright.com or the Centre français d'exploitation du droit de copie (CFC) at contact@cfcopies.com.

