

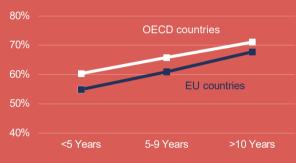
Labour market outcomes for immigrants

Immigrant women are on average more educated

improve over time

than their male peers.

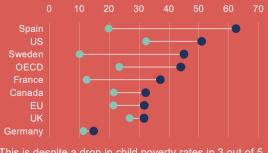
Employment rates of immigrants by duration of stay



Despite starting at lower levels, immigrant women progress more quickly.

Poverty rates for immigrants and their children still far exceed native-born

Relative child poverty rates (%), children under 16 living in immigrant households and native-born households, 2019



This is despite a drop in child poverty rates in 3 out of 5 countries over the past decade.


Highly qualified immigrants find it harder to get a job when educated abroad

Employment rates for tertiary-educated immigrants




Immigrants are much more likely to live in overcrowded housing than native-born

Overcrowding rates across OECD countries



In two-thirds of EU and OECD countries, overcrowding among immigrants is at least twice as likely as among the native-born and the differences have widened over the past decade.



From: Indicators of Immigrant Integration 2023 Settling In

Access the complete publication at: https://doi.org/10.1787/1d5020a6-en

Please cite this chapter as:

OECD/European Commission (2023), "Key facts and figures (infographic)", in *Indicators of Immigrant Integration 2023: Settling In*, OECD Publishing, Paris.

DOI: https://doi.org/10.1787/3f295921-en

This document, as well as any data and map included herein, are without prejudice to the status of or sovereignty over any territory, to the delimitation of international frontiers and boundaries and to the name of any territory, city or area. Extracts from publications may be subject to additional disclaimers, which are set out in the complete version of the publication, available at the link provided.

The use of this work, whether digital or print, is governed by the Terms and Conditions to be found at <u>http://www.oecd.org/termsandconditions</u>.

